

Advantech AE Technical Share Document


Date	2015 / 10 / 16	SR#	1-2271830532
Category	□ FAQ ■ SOP	Related OS	Microsoft Windows XP / 7 / 8
Abstract	How to use thermocouple measurement with USB-4718 correctly?		
Keyword	DAQNavi Driver, Legacy DAQ Driver, USB-4718, USB module		
Related Product	USB-4718		

■ Problem Description:

This document describes how to use thermocouple measurement with USB-4718 correctly. How to set different type of thermocouple by using DAQNavi utility.

Brief Solution :

After user get USB-4718 module at first time, please check there is a CJC device on USB-4718. Please refer Figure 1., and do not take it off when it use for thermocouple measurement, otherwise the result value won't be correct by CJC device.






Figure 1. USB-4718 with CJC device



Then user can set different type through DAQNavi, as Figure 2.

Please select USB-4718 -> Device Setting -> Channels Connection Type -> Set Value Range

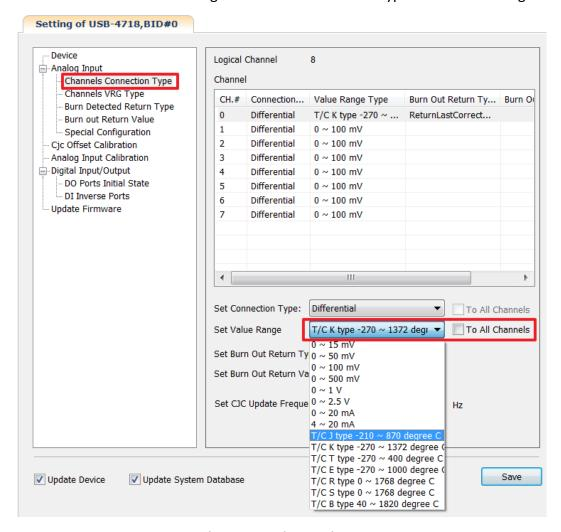


Figure 2. Set thermocouple type by using DAQNavi

■ Reference: