Advantech AE Technical Share Document

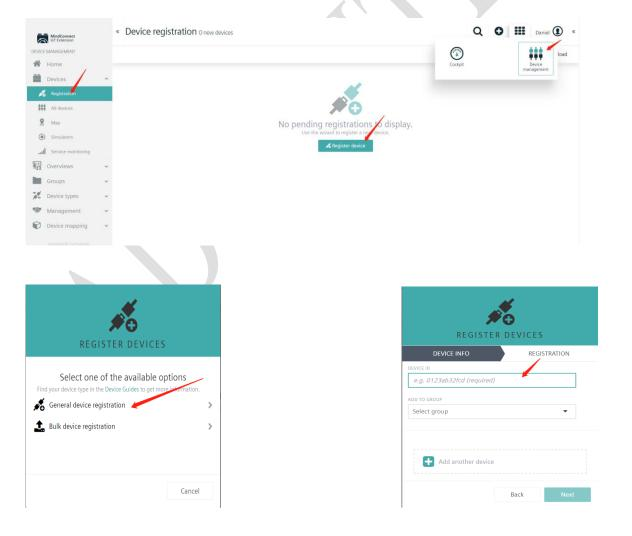
Date	2020/2/12	SR#	1-4080601791
Category	■FAQ □SOP	Related OS	N/A
Abstract	How to connect EdgeLink with Siemens MindSphere?		
Keyword	Siemens MindSphere		
Related	ADAM-3600, ECU-1152, ECU-1251, ECU-1051		
Product			

■ Problem Description:

This document demonstrates the connectivity SOP between iRTU series and Siemens MindSphere cloud platform.

Answer:

1. First, on the cloud create the registration device.

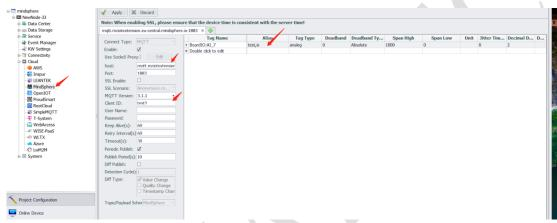


2. Fill in the DEVICE ID. Remember the ID, which is the Client ID for device.

3. Wait for connection.



4. Studio Configuration:



- (1) host: the host name that MindSphere provided.
 - mciotextension.{YourRegion}.{mindsphere-domain}
 - e.g.: mqtt.mciotextension.eu-central.mindsphere.io
 - (2) Port: 1883
 - (3) Client ID (Required): same as the Device ID when registration on the cloud.

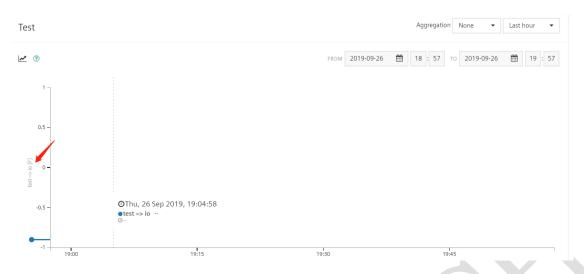


- (3)Username and password not need.
- (4)Tag:

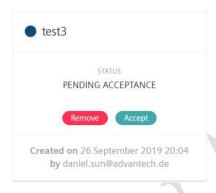
When select a tag, please note the Alias can't be empty. The format is "str,str".

For example:

If fill in with "test,io", On the cloud like this.



- 5. Studio configuration ok, download the project.
- 6. If the Device network on, it will start connect the cloud, then the Accept button will be seen.



- 7. Click the Accept button. Connection is done.
- 8. The data can be seen on the Measurements.

