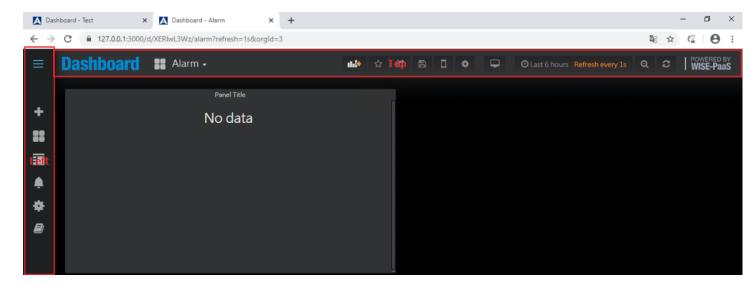


Advantech SE Technical Share Document

Date	2020/5/8	Related Product	Woh A cooss	WebAccess SCADA/WISE PaaS Dashboard	
Category	■ FAQ □ SOP		ct		
	□ Driver Tech Note		Dasiiboaid		
Abstract	How to hide menu of Dashboard in the left and top				
Keyword	WebAccess SCADA/ WISE PaaS Dashboard				
Related OS	Windows Server 2012 / 2016, Win10				
Revision History					
Date	Version	Author	Reviewer	Description	
2020/5/8	V1.0	Simon.Chiu	Nick.Liu	WebAccess 9.0	
	V 1.U			WP Dashboard 1.3.8	

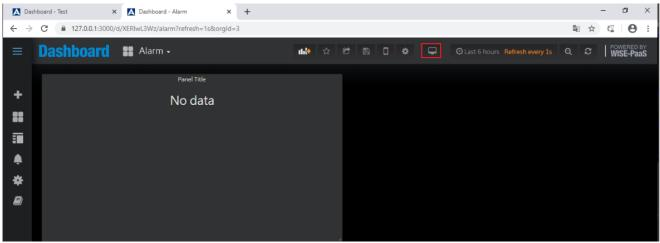
■ Problem Description & Architecture:

How to hide menu of Dashboard in the top and left



■ Brief Solution - Step by Step:

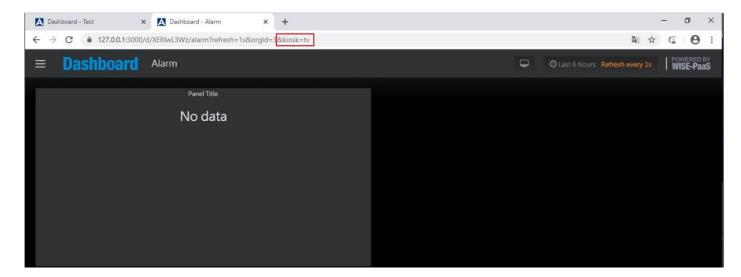
1. Choose this icon to remove menu in the left and top



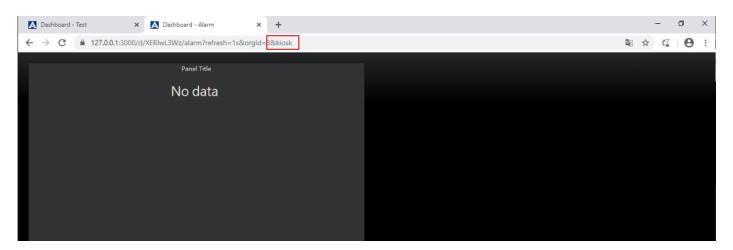


2. If you want to use link to remove menu in the left, please add &kiosk=tv in the end of

link



3. If you want to remove menu in the left and top, please add &kiosk in the end of link



- 4. Dashboard doesn't have command to remove menu in the top only.
- Pin Definition (in case of serial connection):
- Reference: