Product: UNO-PCM21-AE

Abstract:

UNO-2100 series expansion kit for PC/104 cards

Description:

The UNO-PCM21 expansion kit helps to expand the number of ports on Advantech's UNO-2100 product line. It is a chassis which encases any PC/104 cards which are added to the base unit.

Solution:




Figure 1: Components of the UNO-PCM21-AE expansion kit.

Figure 2: Installation Guide

Overview UNO-PCM21-A	-PCM21-A	n your UN
UND-PCM21-A	lives you two PC/104 slots on	n your UN in be use
UNO-PCM21-A	lives you two PC/104 slots on	n your UN in be use
	unt The two DC/104 clote one	in be use
2100 Series proc	ILL THE WUT O/ 104 SIDIS CH	
	dension cards such as data ac	
		equisition
communication r	iodules.	
-		
Packing List		
Item Number	Description	Qu
Item Number	Description Panel with 4 DB9 outputs	Qu
Item Number 1 2	and the second se	Qu
1	Panel with 4 DB9 outputs	Qu
1	Panel with 4 DB9 outputs Panel with 2 DB9 outputs	Qu
1 2 3	Panel with 4 DB9 outputs Panel with 2 DB9 outputs Panel with no DB9 output	Qui
1 2 3 4	Panel with 4 DB9 outputs Panel with 2 DB9 outputs Panel with no DB9 output Front/Rear upper frame	Qu

Installation Guide

Installation Procedure

Step 1	Remove the four screws and rear lower panel of
	UN0-2100
Step 2	Slide out the top cover of UNO-2100
Step 3	Install the PC/104 modules (up to two PC/104 mod-
	ules) on the UNO-2100 carrier board
Step 4	Slide in the side upper panels (item 5) on both left
	and right side
Step 5	Replace the rear lower panel and tighten its four
	SCIEWS
step 6	Install the rear upper frame (item 4) with panel (item
	1/2/3) and tighten its five screws (item6/7)
tep 7	Replace the top cover
step 8	Install the front upper frame (item 4) with panel (item
	1/2/3) and tighten its five screws (item6/7)

Figure 3:






Figure 4: After install of the UNO-PCM21-AE expansion kit:



Figure 5: Inside the expansion chassis. (A PCM-3835 and A PCM-3712 are plugged into UNO)







The height of the unit will increase by 3.2 cm for each expansion kit that is installed. The length of the expanded unit doesn't change.

The expansion kit includes the following three types of **front / rear baffle**:

- 2-1 A front / rear baffle without any holes.
- 2-2 A front / rear opening baffle with DB9*2
- 2-3 A front / rear opening baffle with DB9*4

If you have special **front** / **rear opening baffle** request, Advantech may be able to provide customize service. Please contact our product division for further assistance.